

# Sub-national finances and decentralisation

Lewis Dijkstra

Head of the Economic Analysis Sector

Policy development and Economic analysis unit





#### **Overview**

- Regional authority has grown
- Local autonomy has grown
- Sub-national finance has shrunk
- Sub-national deficits have shrunk
- EU discontent



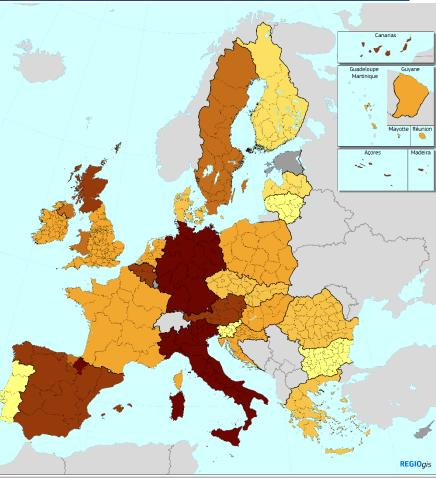
# Regional **Self Rule**

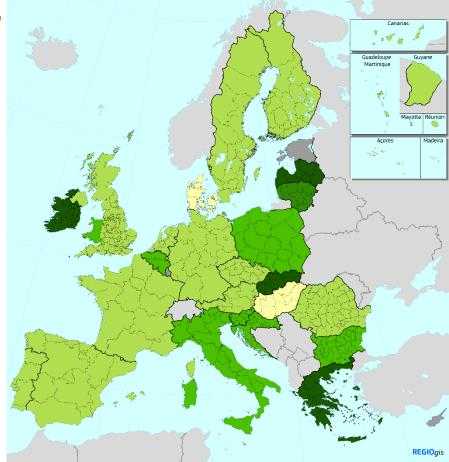


Commission




#### has grown





#### Regional self rule, 2016



Index of the regional level with the highest score. Source: Maastricht University

#### Change in regional self rule, 2000-2016



Change in index of the regional level having the highest score in 2016. DK, IE, FR: change relative to the former regional level that had the highest score in 2000. LT, LV, SK: no regional level in 2000. Source: Maastricht University

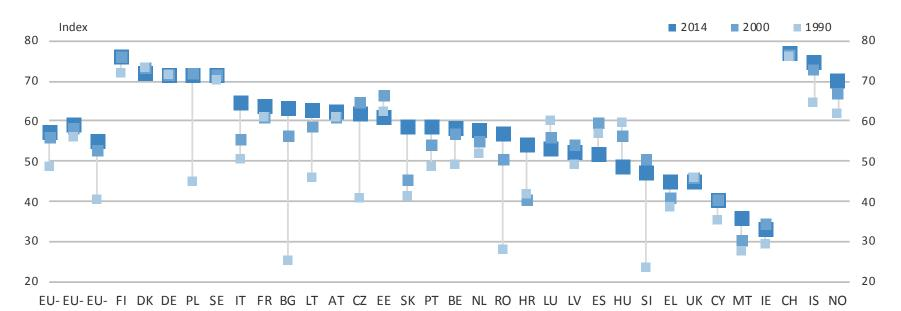
500 km C EuroGeographics Association for the administrative boundaries





# Local autonomy has grown

Figure 4.17 Local Autonomy Index, 1990, 2000 and 2014



Local autonomy index: 0 = low autonomy; 100 = high autonomy

28 15 13

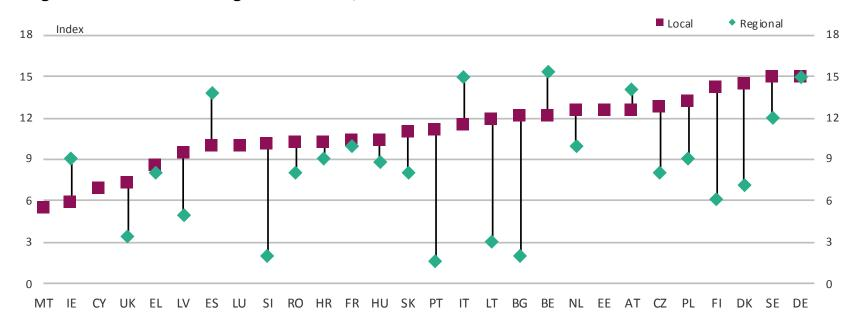
Source: DG REGIO, Ladner, A., Keuffer, N. and Baldersheim, H. (2015).





# Local authorities are more independent than regional ones

Figure 4.18 Local and regional self-rule, 2014



Self-rule index: 0 = no self-rule; 18 = complete self-rule

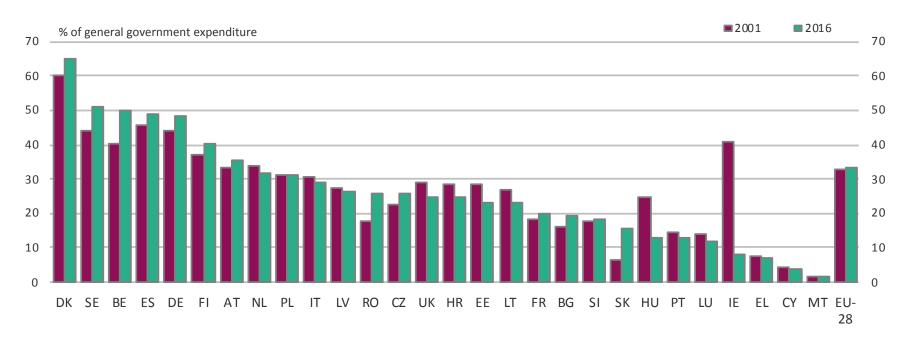
Source: DG REGIO, Hooghe, Liesbet, Gary Marks, Arjan H. Schakel, (2010) and Ladner, A., Keuffer, N. and Baldersheim, H. (2015).





### Share of public expenditure grew

Figure 5.7 Sub-national government expenditure, 2001 and 2016



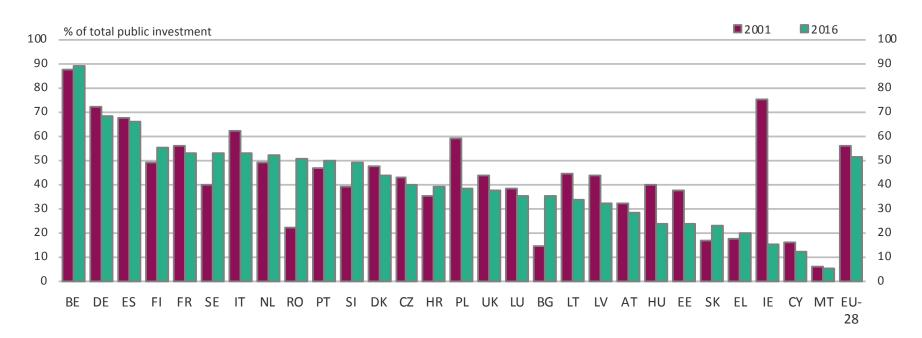
Source: Eurostat





# Share of public investment declined

Figure 5.8 Sub-national government investment, 2001 and 2016



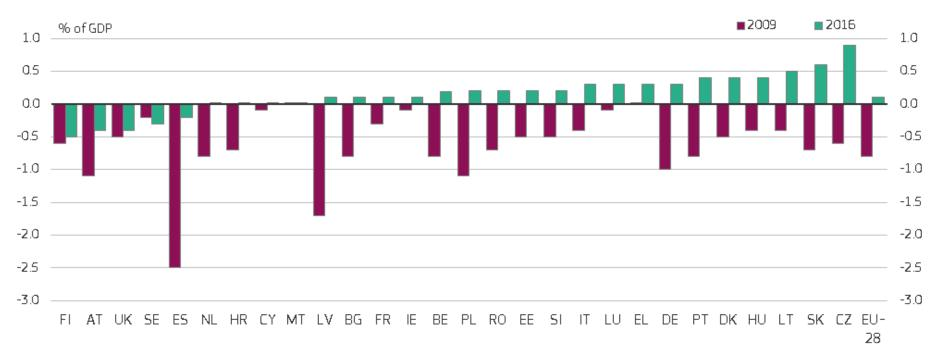
Source: Eurostat





#### Sub-national deficits were reduced

Figure 5.10 Sub-national government budget balance, 2009 and 2016



Source: Eurostat





### Consequences of fiscal consolidation

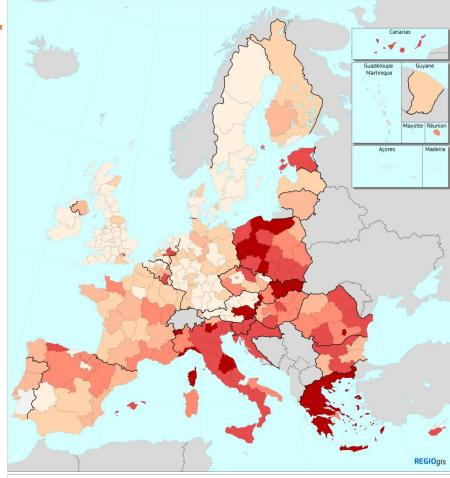
- Public deficits were reduced
- Sub-national governments now run a surplus, but this may be due to reduced fiscal autonomy
- But public investment remains too low
- Reduction focussed on sub-national public investment
- Combination of increasing decentralisation and reduction of expenditure = unfunded mandate?





## **Limited competition**

- Too many contracts for single bidders
- Not always collusion
- Low value for money?
- More e-procurement
- Better information
- More offers from outside the country







Excludes regions with less than 50 contracts awarded. Includes only contracts above the threshold of the public procurement directive.

In CY, EE, LT, LU, LV, and MT, contracts awarded by national authorities in sectors used by regional and local authorities were included. Source: EU Tenders Electronic Daily and DIGIWHIS'

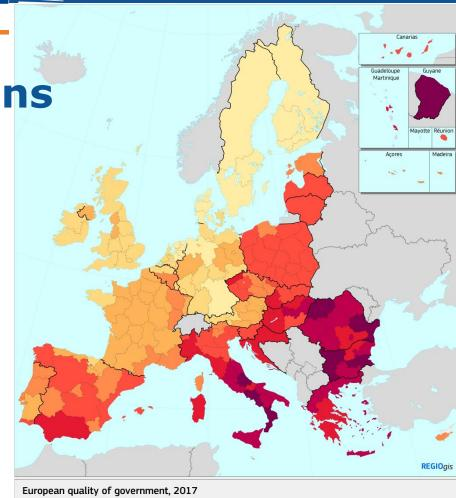




Commission

Improving institutions

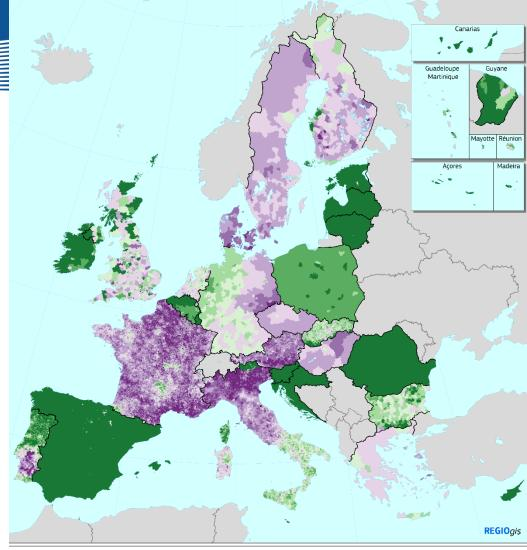
- The quality and impartiality of public services is uneven
- Ease of doing business can be improved
- E-Government can help





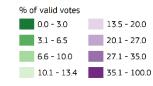


# (Strong) opposition to EU integration



#### Minimum share of votes for parties (strongly) opposed to European integration, 2013-2018

2013: LU EU-28 average = 13.4%

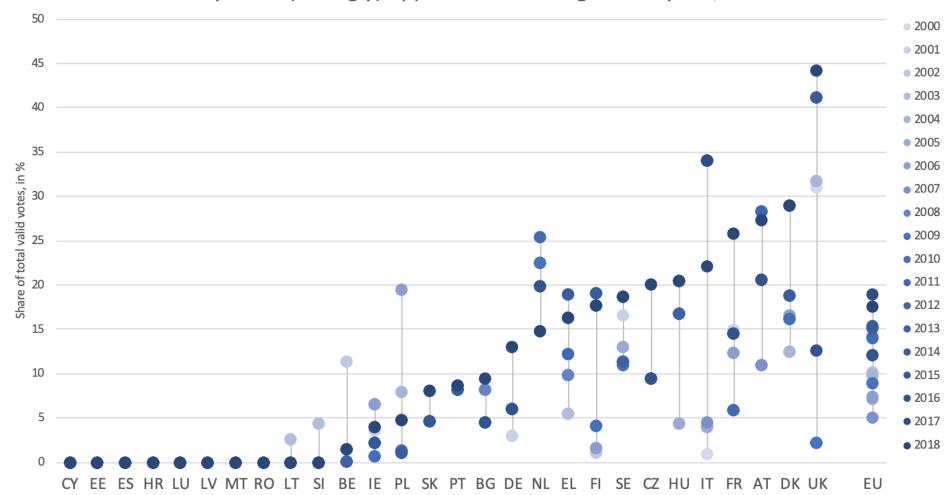


Sources: national authorities, CLEA, Chapel Hill Expert Surveys 2014 and 2017, EuroGeographics, DG REGIO Election years: 2018: IT 2018: IT 2019: BG, CZ, DE, FR, MT, NL, AT 2016: IE, ES, HR, CY, LT, RO, SK 2015: DK, EE, EL, PL, PT, FI, UK 2014: BE, LV, HU, SI, SE

0 500 km



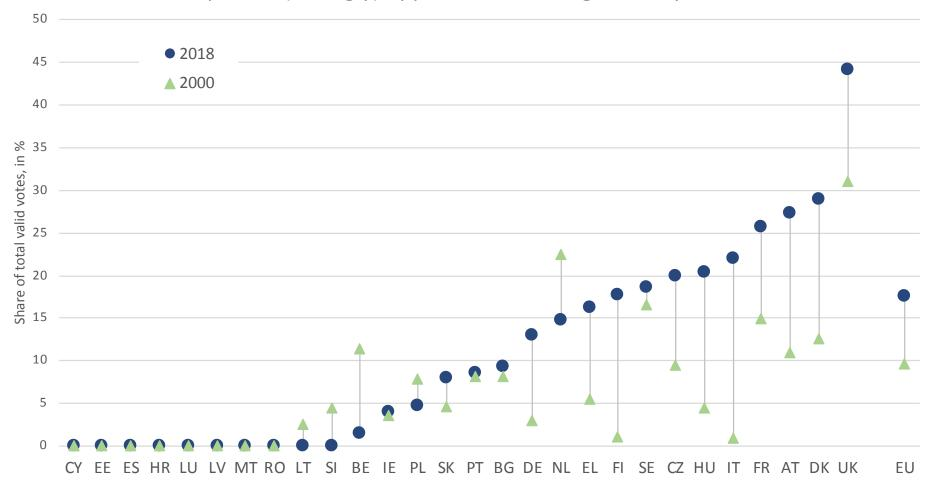
#### Votes for parties (strongly) opposed to EU integration by MS, 2000-2018







#### Votes for parties (strongly) opposed to EU integration by MS, 2000-2018



Source: Own elaboration on CHES data and national sources





#### **Conclusions**

- Regional and local authorities are becoming more important policy actors
- Bigger demands for smaller authorities (scale)
- Capacity and quality of administration is to gain/maintain trust and value for money
- Sufficient funding and investment remains a concern
- Without concerted action, voter discontent may shift political power

